Supporting Information

Org. Commun. 11:1 (2018) 62-67

A simplified synthetic route and study of anticancer activity of Ethyl 2-(4-fluorophenyl)-5-hydroxy-6-nitrobenzofuran-3-carboxylate and its methyl derivative

Bala Murali Krishna Khandapu^{1*}, Lourdu Rani Bhavanam², Naresh Polam¹ and Hari Babu Bollikolla¹

Table of Contents	Page
Figure S1. H NMR spectrum of compound 2	2
Figure S2. Mass spectrum of compound 2	2
Figure S3. ¹ H NMR spectrum of compound 3	3
Figure S4. Mass spectrum of compound 3	3
Figure S5. ¹ H NMR spectrum of compound 5	4
Figure S6. Mass spectrum of compound 5	4
Figure S7. ¹ H NMR spectrum of compound 7	5
Figure S8. Mass spectrum of compound 7	5
Figure S9. ¹ H NMR spectrum of compound 8	6
Figure S10. ¹³ C NMR spectrum of compound 8	6
Figure S11. Mass spectrum of compound 8	7

¹Department of Chemistry, Acharya Nagarjuna University, NNagar-522510, Guntur, AP-India

²Department of Science and Humanities, Chalapathi Institute of Engg. & Tech, Guntur, AP-India

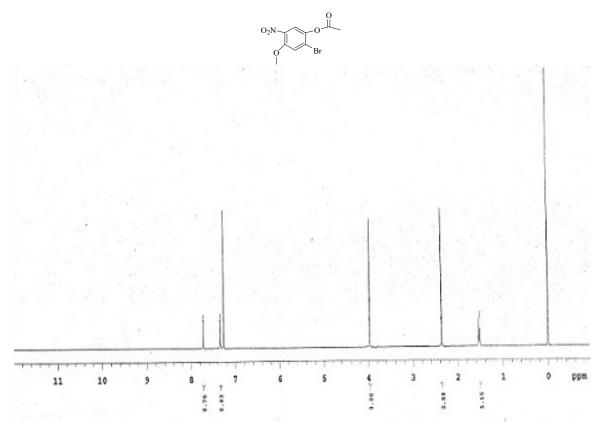


Figure S1. ¹H NMR spectrum of 2-bromo-4-methoxy-5-nitrophenylacetate (2)

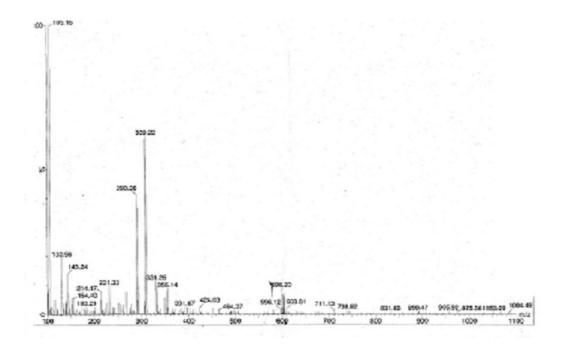


Figure S2. Mass spectrum of 2-bromo-4-methoxy-5-nitrophenylacetate (2)

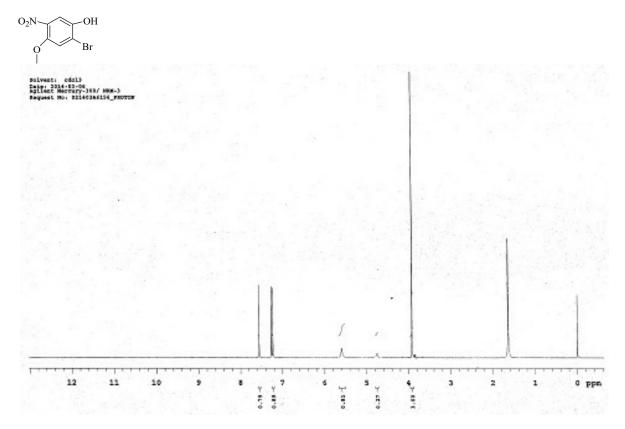


Figure S3. ¹H NMR spectrum of acetate of 2-bromo-4-methoxy-5-nitrophenol (3)

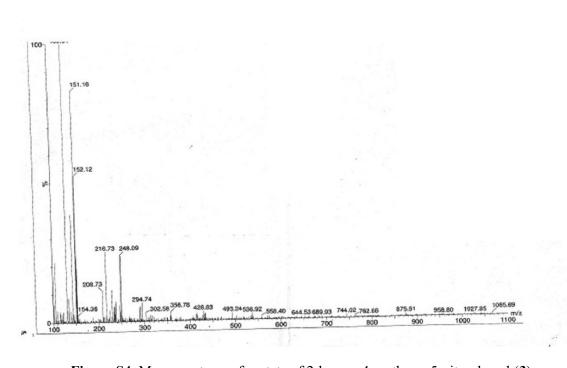


Figure S4. Mass spectrum of acetate of 2-bromo-4-methoxy-5-nitrophenol (3)

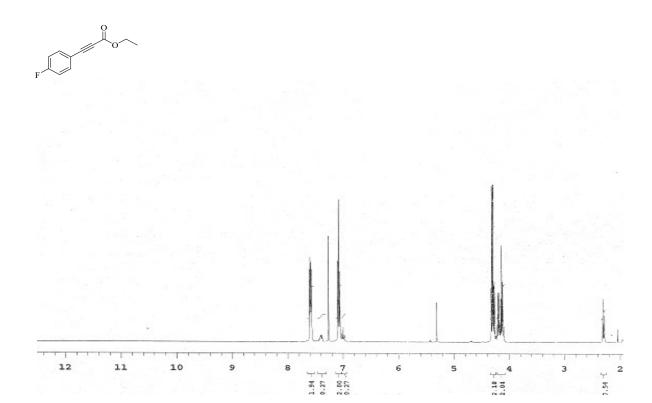


Figure S5. ¹H NMR spectra of ethyl-(P-fluorophenylpropynoate) (5)




Figure S6. MASS spectrum of ethyl-(P-fluorophenylpropynoate) (5)

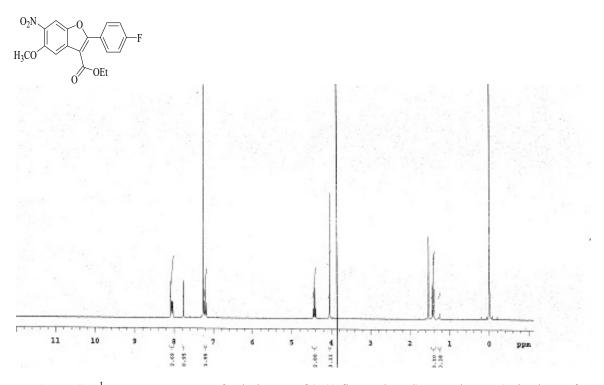


Figure S7. ¹H NMR spectrum of Ethyl ester of 2-(4-fluorophenyl)-5-methoxy -6-nitrobenzofuran-3-carboxylicacid (7)

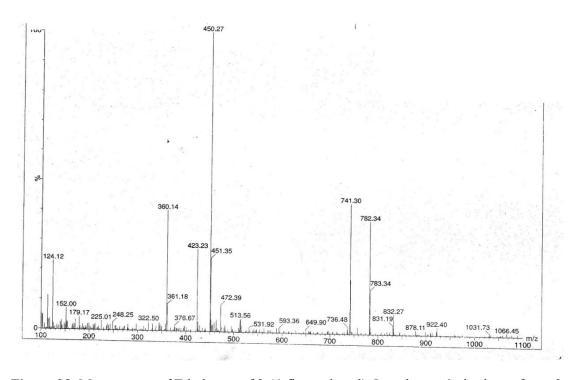


Figure S8. Mass spectra of Ethyl ester of 2-(4-fluorophenyl)-5-methoxy -6-nitrobenzofuran-3-carboxylicacid (7)

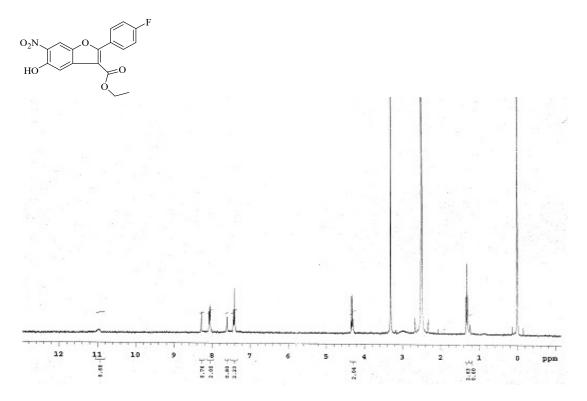


Figure S9. ¹H NMR spectrum of Ethyl ester of 2-(4-fluorophenyl)-5-hydroxy-6-nitrobenzofuran-3-carboxylicacid (8)

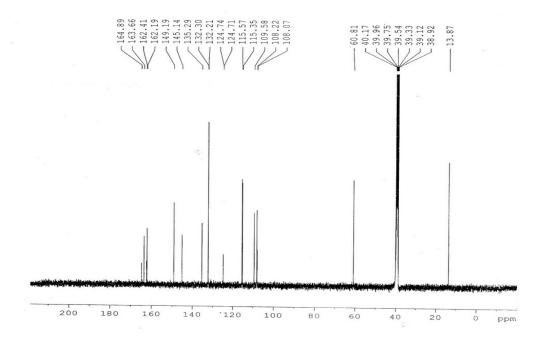


Figure S10. ¹³C NMR spectrum of ethyl ester of 2-(4-fluorophenyl)-5-hydroxy-6-nitrobenzofuran-3-carboxylicacid (8)

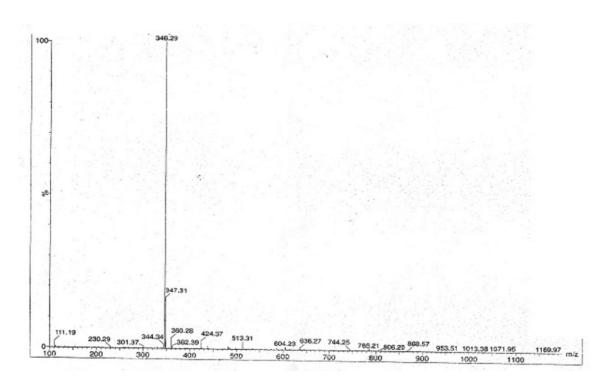


Figure S11. Mass spectrum of ethyl ester of 2-(4-fluorophenyl)-5-hydroxy-6-nitrobenzofuran-3-carboxylicacid (8)