## **Supporting Information**

### Rec.Nat. Prod. 9:3 (2015) 271-275

# Two New Alkaloids from a Marine-derived Fungus Neosartorya fischeri

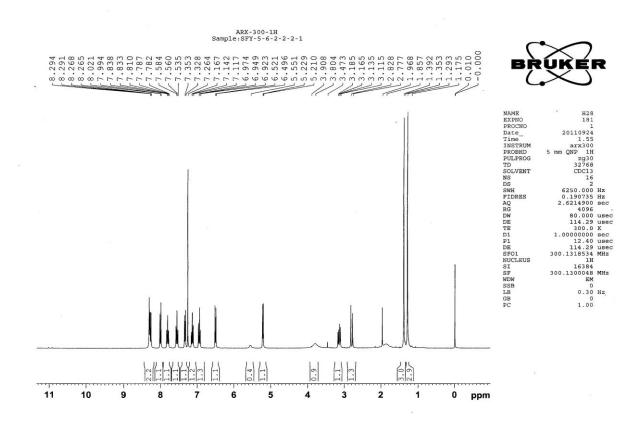
Bin Wu<sup>1</sup>, Gang Chen<sup>2</sup>, Zhuo-gang Liu<sup>1\*</sup>, Yuehu Pei<sup>2</sup>

<sup>1</sup> Department of Hemotology, Shengjing Hospital of China Medical University, Shenyang 110016, China;

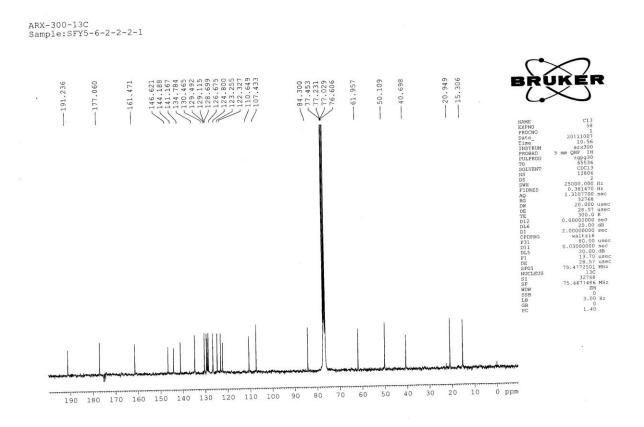
<sup>2</sup> School of Traditional Chinese Materia Medica, Shenyang Pharmaceutical University, Shenyang 110016, China;

Table of Contents	Page
S1: The $^1\text{H}$ NMR spectrum of compound 1	2
${f S2}$ : The <sup>13</sup> C NMR spectrum of compound 1	2
${f S3:}$ The HRESIMS spectrum of compound ${f 1}$	3
${f S4:}$ The HSQC spectrum of compound ${f 1}$	3
${f S5:}$ The HMBC spectrum of compound ${f 1}$	4
<b>S6:</b> The NOE spectrum of compound ${f 1}$	4
S6: The <sup>1</sup> H NMR spectrum of compound 2	5
S7: The <sup>13</sup> C NMR spectrum of compound 2	5
${f S8:}$ The HRESIMS spectrum of compound ${f 2}$	6
<b>S9:</b> The HSQC spectrum of compound <b>2</b>	6
S10: The HMBC spectrum of compound 2	7
S11: The NOE spectrum of compound 2	7


<sup>\*</sup> Corresponding author: E-Mail: liu\_zhuogang@163.com; Phone: 86-24-2389-2617

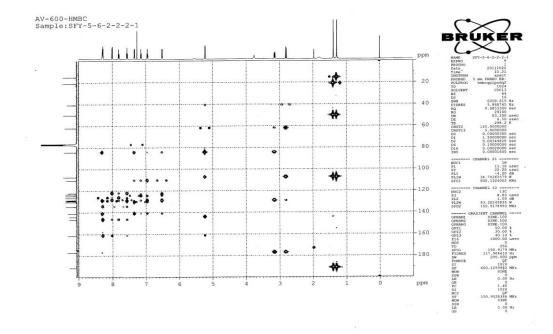




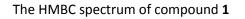


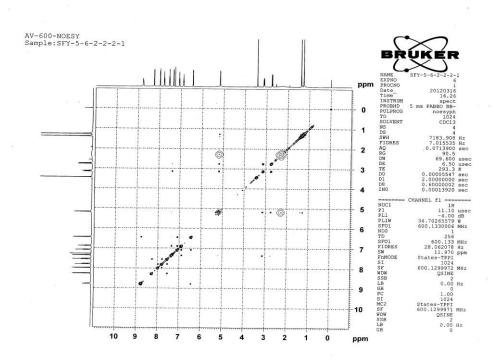
### The <sup>13</sup>C NMR spectrum of compound **1**



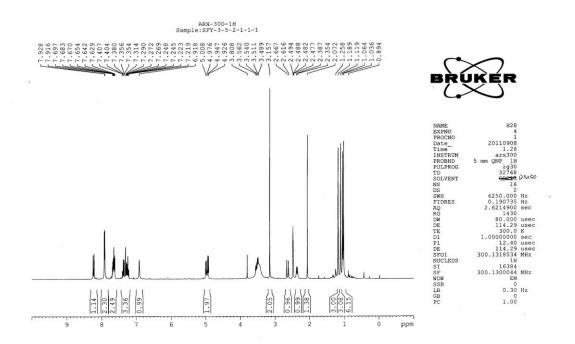


#### The HSQC spectrum of compound 1

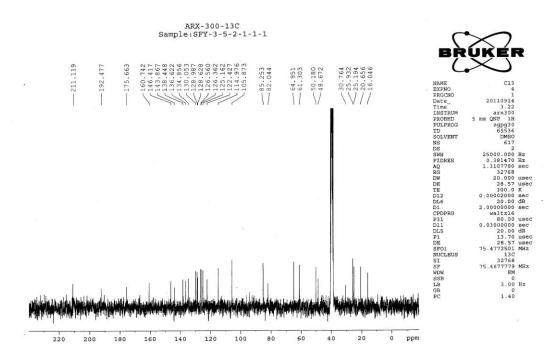





The NOE spectrum of compound 1

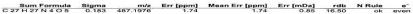


The <sup>1</sup>H NMR spectrum of compound **2** 



The <sup>13</sup>C NMR spectrum of compound **2** 



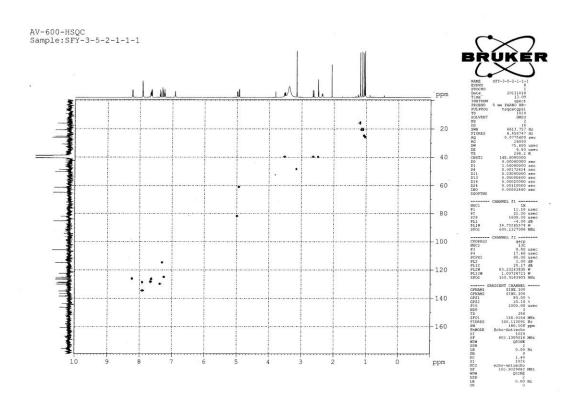


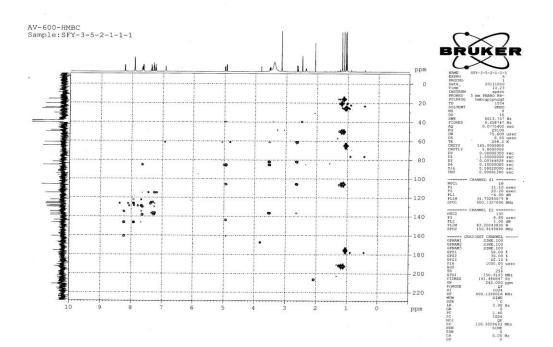
Bruker Daltonics DataAnalysis 3.4



printed: 3/13/2012 4:19:33 PM

Page 1 of 1





#### The HSQC spectrum of compound 2

The HMBC spectrum of compound 2

