## **Supporting Information**

Rec. Nat. Prod. 11:2 (2017) 130-140

## New Bioflavonoids from *Solanum nigrum* L. by Anticholinesterase and Anti-tyrosinase Activities-guided Fractionation

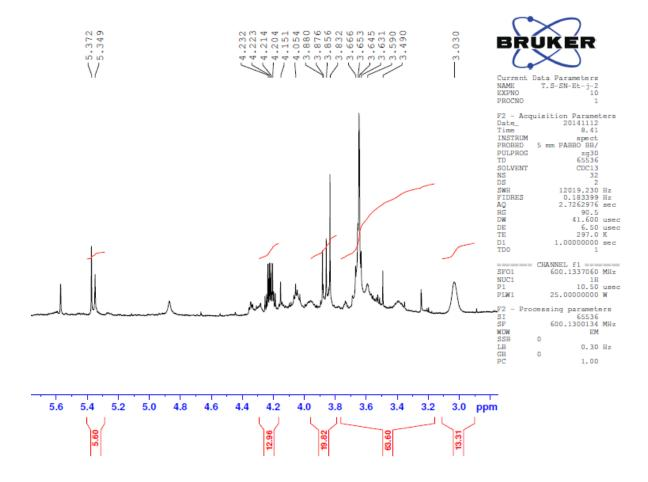
## Temine Sabudak<sup>1\*</sup>, Mehmet Ozturk<sup>2</sup> and Enes Alpay<sup>3</sup>

<sup>1</sup>Department of Chemistry, Faculty of Science and Letters, Namik Kemal University, 59030, Tekirdag, Türkiye

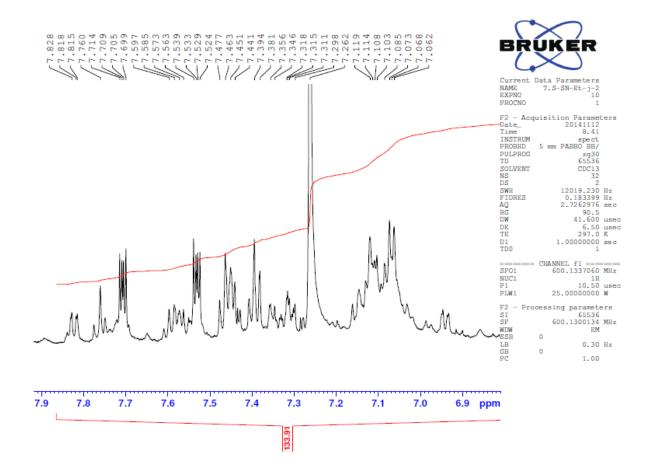
<b>Table of Contents</b>	Page
<b>S1.</b> H <sup>1</sup> NMR Spectrum of compound <b>2</b> in CDCl <sub>3</sub> (600 MHz)	2
<b>S2.</b> H <sup>1</sup> NMR Spectrum of compound <b>2</b> in CDCl <sub>3</sub> (600 MHz)	3
<b>S3.</b> COSY Spectrum of compound <b>2</b> in CDCl <sub>3</sub> (600 MHz)	4
<b>S4.</b> HMBC Spectrum of compound <b>2</b> in CDCl <sub>3</sub> (600 MHz)	5
S5. HSQC Spectrum of compound 2 in CDCl <sub>3</sub> (600 MHz)	6
S6. API-ES Spectrum of compound 2.	7
<b>S7.</b> H <sup>1</sup> NMR Spectrum of compound <b>3</b> in CDCl <sub>3</sub> (600 MHz)	8
<b>S8.</b> H <sup>1</sup> NMR Spectrum of compound <b>3</b> in CDCl <sub>3</sub> (600 MHz)	9
<b>S9.</b> COSY Spectrum of compound <b>3</b> in CDCl <sub>3</sub> (600 MHz)	10
<b>S10.</b> COSY Spectrum of compound <b>3</b> in CDCl <sub>3</sub> (600 MHz)	11
<b>S11.</b> HMBC Spectrum of compound <b>3</b> in CDCl <sub>3</sub> (600 MHz)	12
<b>S12.</b> HSQC Spectrum of compound <b>3</b> in CDCl <sub>3</sub> (600 MHz)	13
<b>S13.</b> API-ES Spectrum of compound <b>3</b> .	14

<sup>&</sup>lt;sup>2</sup> Department of Chemistry, Faculty of Science, Mugla Sıtkı Kocman University, 48121, Mugla, Türkiye <sup>3</sup>Department of Chemistry, Faculty of Science and Letters, Namik Kemal University, 59030, Tekirdag, Türkiye

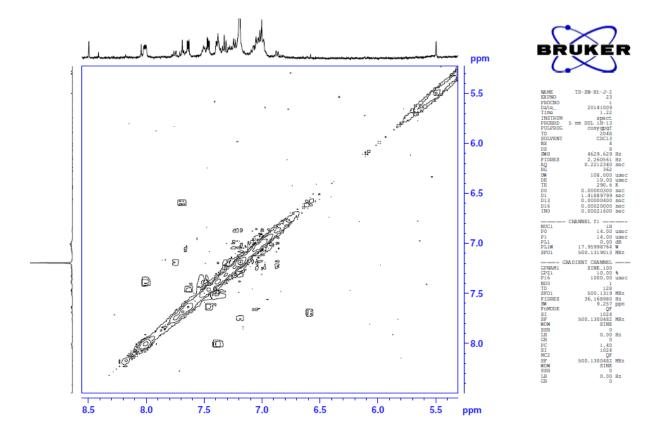
<sup>\*</sup> Corresponding Author. E-mail: <a href="mailto:tsabudak@yahoo.com">tsabudak@nku.edu.tr</a>; Phone: +90 282 2502606; Fax +90 282 2509925.



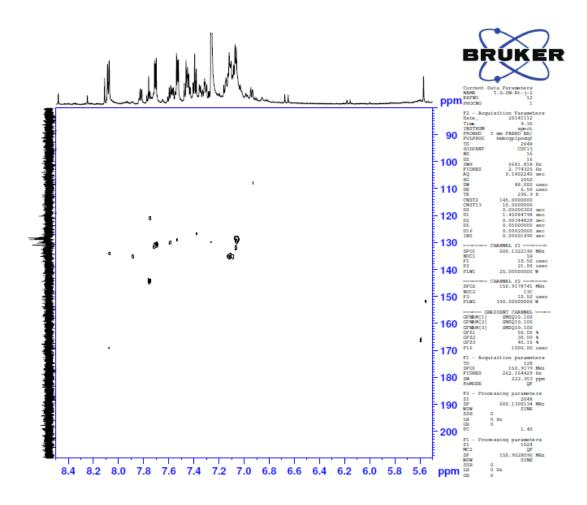
**S1.** H<sup>1</sup> NMR Spectrum of compound **2** in CDCl<sub>3</sub> (600 MHz)



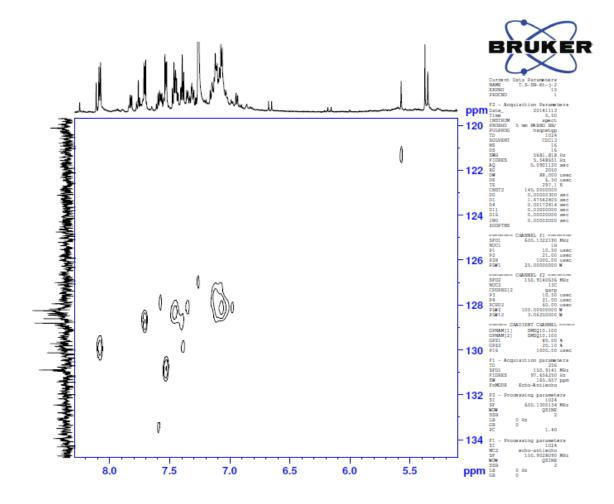
**S2.** H<sup>1</sup> NMR Spectrum of compound **2** in CDCl<sub>3</sub> (600 MHz)



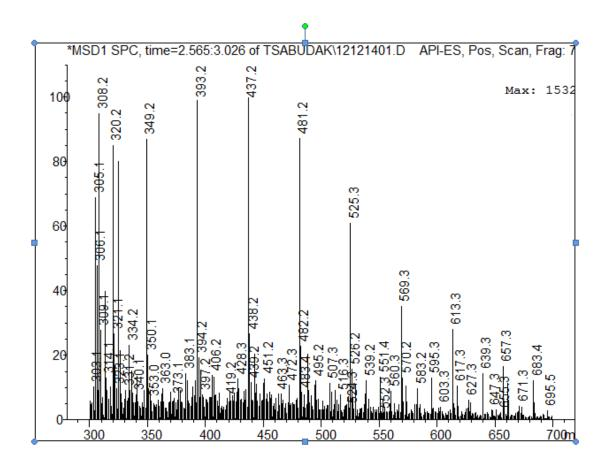
S3. COSY Spectrum of compound 2 in CDCl<sub>3</sub> (600 MHz)



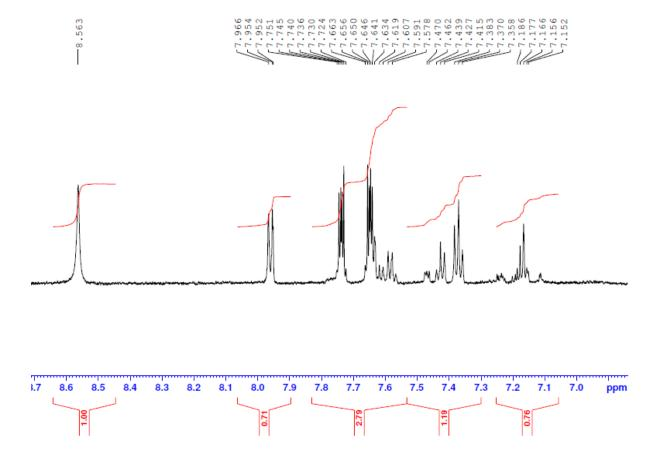
**S4.** HMBC Spectrum of compound **2** in CDCl<sub>3</sub> (600 MHz)



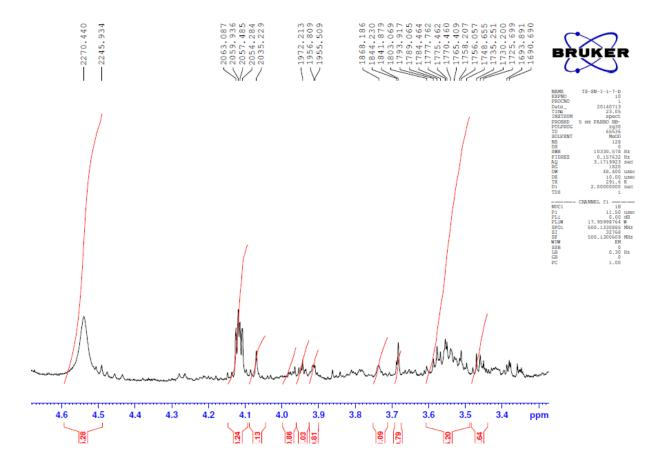
**S5.** HSQC Spectrum of compound **2** in CDCl<sub>3</sub> (600 MHz)



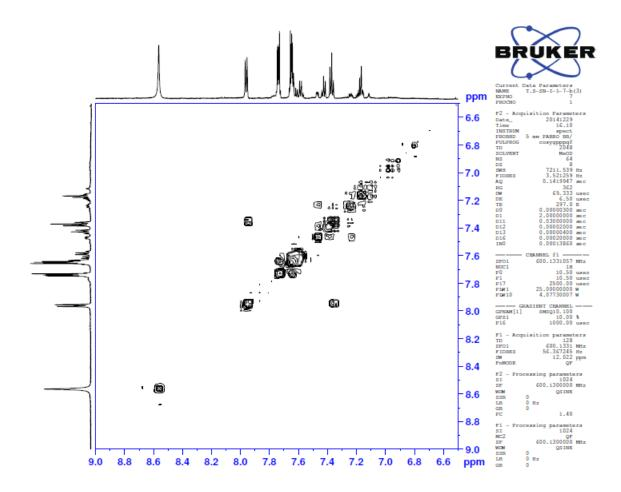
**\$6.** API-ES Spectrum of compound **2**.



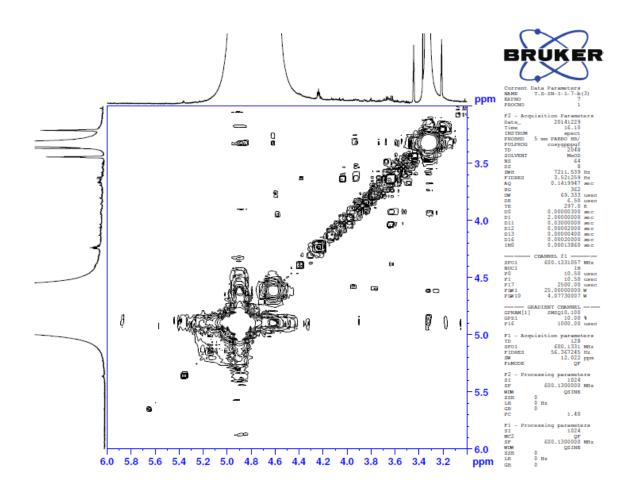
**S7.** H<sup>1</sup> NMR Spectrum of compound **3** in CD<sub>3</sub>OD (600 MHz)



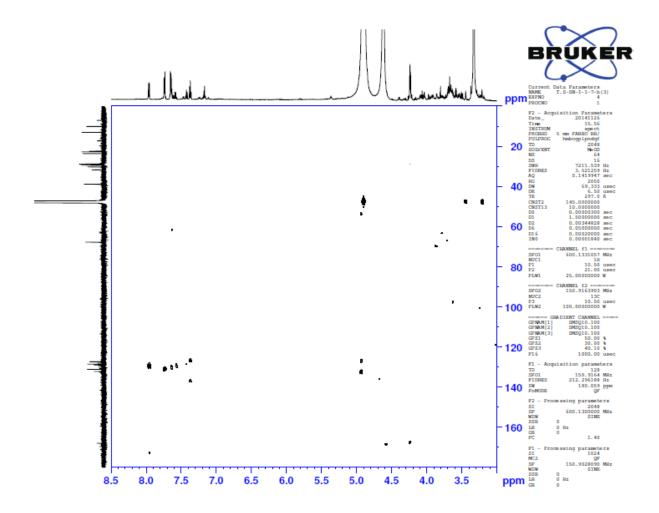
**S8.** H<sup>1</sup> NMR Spectrum of compound **3** in CD<sub>3</sub>OD (600 MHz)



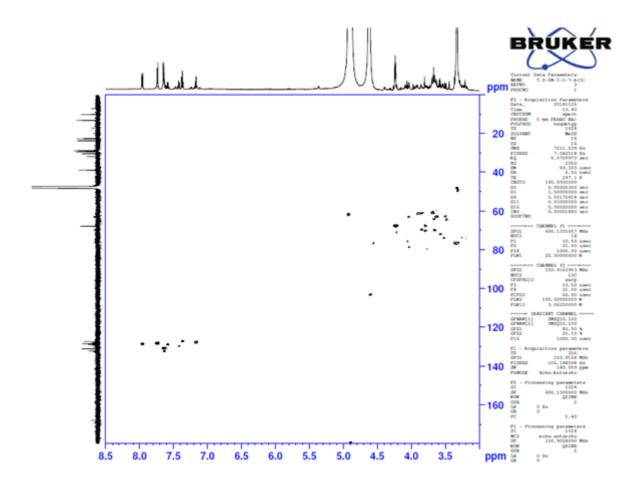
**S9.** COSY Spectrum of compound **3** in CD<sub>3</sub>OD (600 MHz)



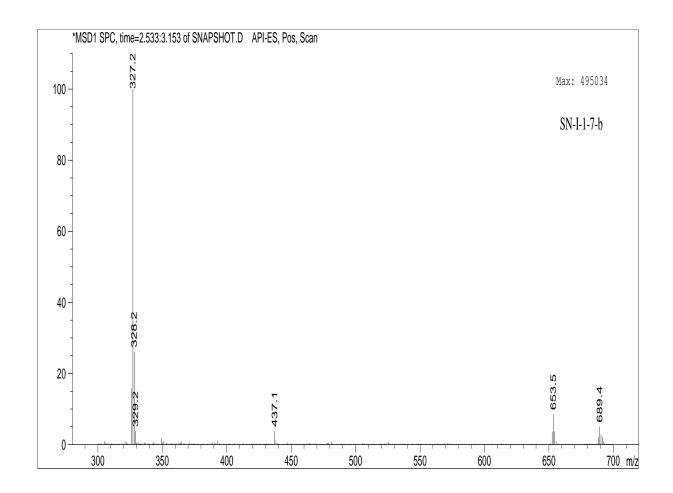
**S10.** COSY Spectrum of compound **3** in CD<sub>3</sub>OD (600 MHz)



**S11.** HMBC Spectrum of compound **3** in CD<sub>3</sub>OD (600 MHz)



S12. HSQC Spectrum of compound 3 in  $CD_3OD$  (600 MHz)



**\$13.** API-ES Spectrum of compound **3**.