Supporting Information

Org. Commun. 11:3 (2018) 168-172

Synthesis of (E)-10-hydroxy-2-decenoic acid ethyl ester via a one-pot tandem oxidation-Wittig process

Jacob T. Heppell^{*1}, Wah Chin Boon ¹ and Jasim M. A. Al-Rawi ^{*1}

¹School of Pharmacy and Applied Science, La Trobe University Bendigo, P.O. Box 199 Bendigo 3550, Australia

² Steroid Neurobiology Laboratory, Florey Institute of Neuroscience and Mental Health, Parkville, VIC, Australia

Table of Contents	Page No
Figure S1: ¹ HNMR spectrum of (E:Z >99:1) 10-hydroxy-2-decenoic acid (4)	2
Figure S2: ¹³ CNMR spectrum of (E:Z >99:1) 10-hydroxy-2-decenoic acid (4)	3
Figure S3: COSY spectrum of (E:Z >99:1) 10-hydroxy-2-decenoic acid (4)	4
Figure S4: HSQC spectrum of (E:Z >99:1) 10-hydroxy-2-decenoic acid (4)	5

^{*} Corresponding author: E-mail: j.al-rawi@latrobe.edu.au Tel: +61354447364; Fax: +61354447476

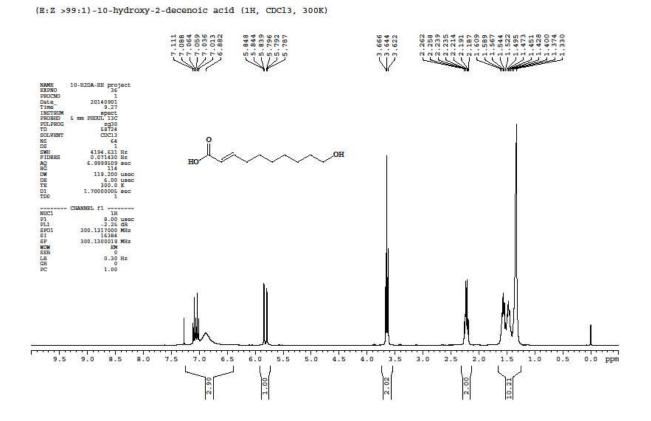


Figure S1: ¹HNMR spectrum of (E:Z >99:1) 10-hydroxy-2-decenoic acid (4)

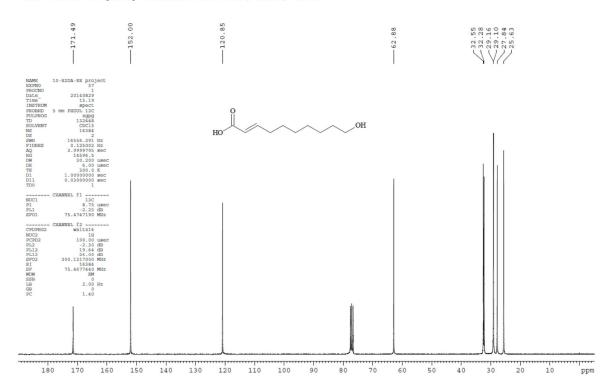
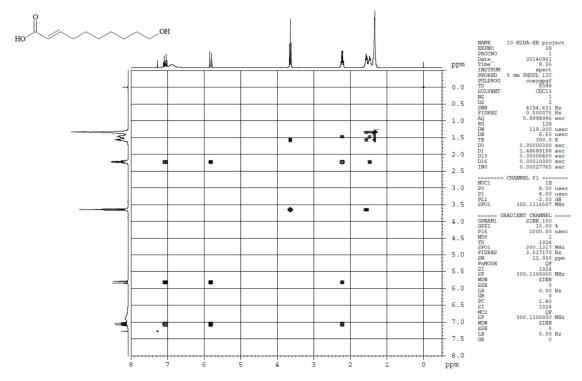


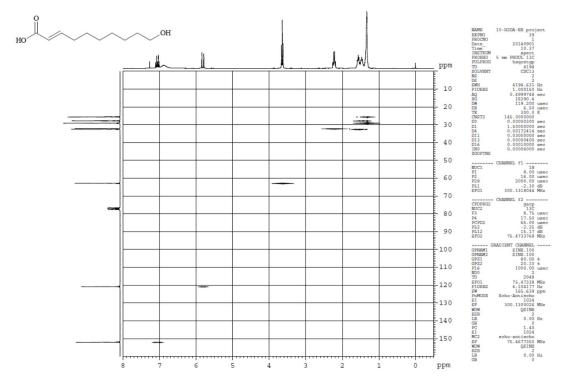
Figure S2: ¹³CNMR spectrum of (E:Z >99:1) 10-hydroxy-2-decenoic acid (4)

(E:Z >99:1)-10-hydroxy-2-decenoic acid (13C, CDCl3, 300K)



(E:Z >99:1)-10-hydroxy-2-decenoic acid (1H COSY, CDCl3, 300K)

Figure S3: COSY spectrum of (E:Z >99:1) 10-hydroxy-2-decenoic acid (4)



(E:Z >99:1)-10-hydroxy-2-decenoic acid (1H-13C HSQC, CDCl3, 300K)

Figure S4: HSQC spectrum of (E:Z >99:1) 10-hydroxy-2-decenoic acid (4)