## **Supporting Information**

J. Chem. Metrol. 17:1 (2023) 93-99

## Determination of adulteration in hair serums by LC-HRMS §

T. Çağdaş Akaslan $^{1\ast}$ , Şule Yalçın $^2$ , Ayşenur Günaydın Akyıldız $^3$ 

## and Ahmet C. Gören 4\*

<sup>1</sup>Bezmialem Vakif University, Faculty of Medicine, Department of Skin and Venereal Diseases, Fatih, İstanbul, Türkiye

<sup>2</sup>Bezmialem Vakif University, Drug Application and Research Center (İLMER), Fatih, İstanbul, Türkiye

<sup>3</sup>Bezmialem Vakif University, Faculty of Pharmacy, Department of Pharmaceutical Toxicology, Fatih, İstanbul, Türkiye

<sup>4</sup>Gebze Technical University, Faculty of Basic Sciences, Department of Chemistry, Gebze, Kocaeli, Türkiye

Table of Contents	Page
Figure S1: HRMS spectrum and chromatogram of Minoxidil in hair serum F	2
<b>Figure S2:</b> HRMS spectrum and chromatogram of Finasteride in hair serum F	3
<b>Figure S3:</b> HRMS spectrum and chromatogram of Dutasteride in hair serum S	4
Figure S4: HRMS spectrum and chromatogram of clobetasol propionate in hair serum F	5

<sup>\*</sup> Corresponding author: E-Mail: <a href="mailto:acgoren@gtu.edu.tr">acgoren@gtu.edu.tr</a>

<sup>§</sup>The study was presented in 11th TCS Cosmetic Chemistry Congress, 26-28 March 2021, Kemer- Antalya-Türkiye.



## 03/25/21 12:44:48

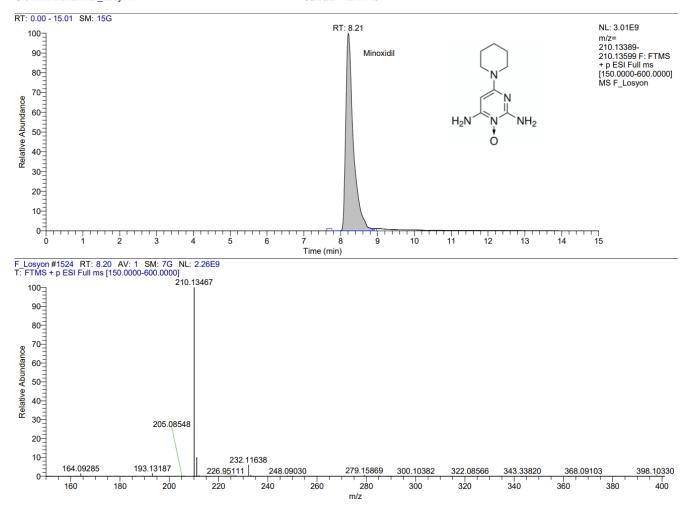


Figure S1: HRMS spectrum and chromatogram of Minoxidil in hair serum F

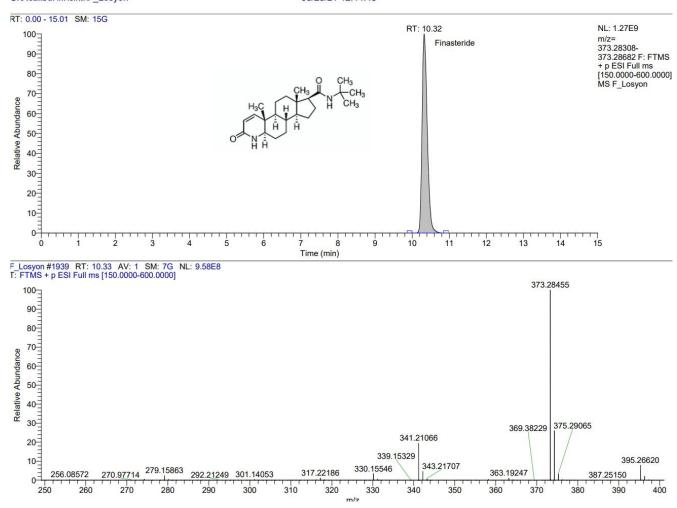


Figure S2: HRMS spectrum and chromatogram of Finasteride in hair serum F

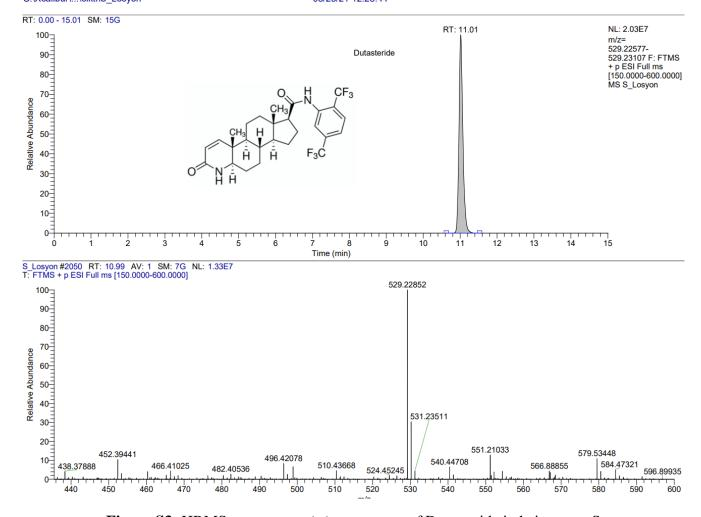


Figure S3: HRMS spectrum and chromatogram of Dutasteride in hair serum S

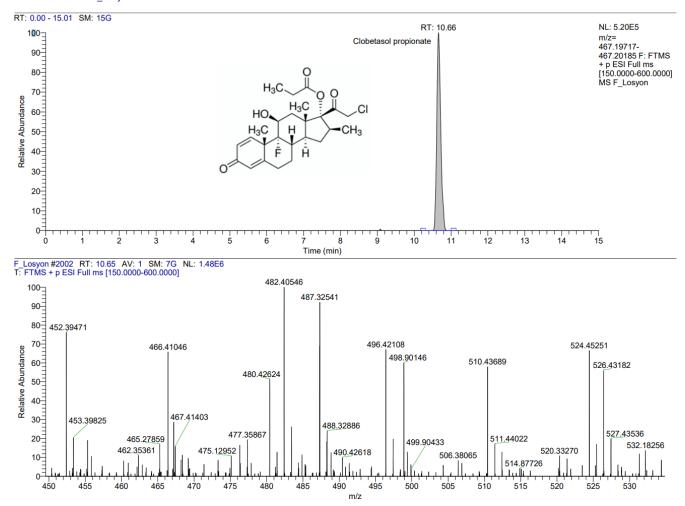


Figure S4: HRMS spectrum and chromatogram of clobetasol propionate in hair serum F